AWK-5232 Series

Industrial IEEE 802.11a/b/g/n dual-radio wireless AP/bridge/client



- > IEEE 802.11a/b/g/n compliant
- > Dual-radio design for 2.4 GHz and/or 5 GHz bands
- > Redundant power inputs and PoE+
- > Industrial grade QoS (WMM) and VLAN supported
- > Supports client-based Turbo Roaming
- > -40 to 75°C operating temperature range (T models)













: Introduction

The AWK-5232 industrial a/b/g/n wireless AP/bridge/client is an ideal wireless solution for hard-to-wire situations and all mobile equipment that is connected over a TCP/IP network. It provides a faster connection and wider range than 802.11g models, with the connection noticeably stronger at a distance. With two independent RF modules, the AWK-5232 allows two independent wireless connections over different frequencies, and supports a great variety of wireless configurations and applications. The AWK-5232 is compliant with the industrial standards and approvals covering operating temperature. power input voltage, surge, ESD, and vibration. The AWK-5232's two DC power inputs increases the power supply's reliability, and can also be powered via PoE+ for easier deployment.

Higher Data Rate and Greater Bandwidth

- High-speed wireless connectivity with up to 300 Mbps data rate in each radio module
- MIMO technology improves data throughput via mulitplexed, smart antenna transmissions and receptions
- Channel bonding technology for increased throughput or channel redundancy
- Dual DC power inputs and PoE+
- Immunity against disconnection caused by radio interference

Specifications for Higher Security

- 64-bit and 128-bit WEP (Wired Equivalent Privacy)
- Enable/disable SSID broadcasts
- Power filters for access control
- IEEE/802.11X/RADIUS supported
- WPA/WPA2/802.11i supported

Specifications

WLAN Interface

Standards:

IEEE 802.11a/b/g/n for Wireless LAN

IEEE 802.11i for Wireless Security

IEEE 802.3 for 10BaseT

IEEE 802.3u for 100BaseTX

IEEE 802.3ab for 1000BaseT

IEEE 802.3at for Power-over-Ethernet Plus

IEEE 802.1D for Spanning Tree Protocol

IEEE 802.1w for Rapid STP

IEEE 802.1Q for VLAN

Spread Spectrum and Modulation (typical):

- · DSSS with DBPSK, DQPSK, CCK
- OFDM with BPSK, QPSK, 16QAM, 64QAM
- 802.11b: CCK @ 11/5.5 Mbps, DQPSK @ 2 Mbps, DBPSK @ 1 Mbps
- 802.11a/g: 64QAM @ 54/48 Mbps, 16QAM @ 36/24 Mbps, QPSK @ 18/12 Mbps, BPSK @ 9/6 Mbps
- 802.11n: 64QAM @ 300 Mbps to BPSK @ 6.5 Mbps (multiple rates supported)

Operating Channels (central frequency):

2.412 to 2.462 GHz (11 channels)

5.18 to 5.24 GHz (4 channels)

2.412 to 2.472 GHz (13 channels)

5.18 to 5.24 GHz (4 channels)

2.412 to 2.472 GHz (13 channels, OFDM)

2.412 to 2.484 GHz (14 channels, DSSS)

5.18 to 5.24 GHz (4 channels for W52)

- SSID broadcast enable/disable
- Firewall for MAC/IP/Protocol/Port-based filtering
- 64-bit and 128-bit WEP encryption. WPA/WPA2-Personal and Enterprise (IEEE 802.1X/RADIUS, TKIP, and AES)

Transmission Rates:

802.11b: 1, 2, 5.5, 11 Mbps

802.11a/g: 6, 9, 12, 18, 24, 36, 48, 54 Mbps

802.11n: 6.5 to 300 Mbps (multiple rates supported)

Transmitter Power:

802.11b:

Typ. 18±1.5 dBm @ 1 to 11 Mbps

Typ. 18±1.5 dBm @ 6 to 24 Mbps.

Typ. 17±1.5 dBm @ 36 to 48 Mbps,

Typ. 15±1.5 dBm @ 54 Mbps

802.11n (2.4 GHz):

Typ. 14±1.5 dBm @ MCS15 20 MHz

802.11a:

Typ. 17±1.5 dBm @ 6 to 24 Mbps,

Typ. 16±1.5 dBm @ 36 to 48 Mbps,

Typ. 14±1.5 dBm @ 54 Mbps

802.11n (5 GHz):

Typ. 13±1.5 dBm @ MCS15 20 MHz,

Typ. 12±1.5 dBm @ MCS15 40 MHz

Receiver Sensitivity:

802.11b:

-92 dBm @ 1 Mbps, -90 dBm @ 2 Mbps,

-88 dBm @ 5.5 Mbps. -84 dBm @ 11 Mbps

802.11g:

-87 dBm @ 6 Mbps. -86 dBm @ 9 Mbps.

-85 dBm @ 12 Mbps, -82 dBm @ 18 Mbps,

-80 dBm @ 24 Mbps, -76 dBm @ 36 Mbps,

-72 dBm @ 48 Mbps, -70 dBm @ 54 Mbps

802.11n (2.4 GHz):

-69 dBm @ MCS15 20 MHz.

-71 dBm @ MCS7 20 MHz

802.11a:

-87 dBm @ 6 Mbps. -86 dBm @ 9 Mbps.

-85 dBm @ 12 Mbps, -82 dBm @ 18 Mbps,

-80 dBm @ 24 Mbps, -76 dBm @ 36 Mbps,

-72 dBm @ 48 Mbps, -70 dBm @ 54 Mbps

802.11n (5 GHz):

-68 dBm @ MCS15 40 MHz. -69 dBm @ MCS15 20 MHz.

-70 dBm @ MCS7 40 MHz, -71 dBm @ MCS7 20 MHz

Protocol Support

General Protocols: Proxy ARP, DNS, HTTP, HTTPS, IP, ICMP, SNTP,

TCP, UDP, RADIUS, SNMP, DHCP, VLAN, STP/RSTP Interface

Default Antennas: 4 dual-band omni-directional antennas, 2 dBi,

RP-SMA (male)

Connector for External Antennas: RP-SMA (female)

LAN Ports: 2, RJ45, 10/100/1000BaseT(X), auto negotiation speed,

F/H duplex mode, and auto MDI/MDI-X connection

Console Port: RS-232 (RJ45-type)

Reset: Present

LED Indicators: PWR1, PWR2, PoE+, FAULT, STATE, WLAN1, WLAN2,

100M. 1000M

Alarm Contact (digital output): 1 relay output with current carrying

capacity of 1 A @ 24 VDC Digital Inputs: 2 electrically isolated inputs

• +13 to +30 V for state "1

• +3 to -30 V for state "0"

. Max. input current: 8 mA

Management

Device Management: Wireless Search Utility, SNMP Physical Characteristics

Housing: Metal, IP30 protection

Weight: 1320 g (2.91 lb)

Dimensions: 75 x 135 x 105 mm (2.9 x 5.3 x 4.1 in)

Installation: DIN-rail mounting (standard), wall mounting (optional)

Environmental Limits

Operating Temperature:

Standard Models: -25 to 60°C (-13 to 140°F) Wide Temp. Models: -40 to 75°C (-40 to 167°F) Storage Temperature: -40 to 85°C (-40 to 185°F)

Ambient Relative Humidity: 5% to 95% (non-condensing)

Power Requirements

Input Voltage: 12 to 48 VDC, redundant dual DC power inputs or 48

VDC Power-over-Ethernet Plus (IEEE 802.3at compliant)

Input Current: 1.5 A @ 12 VDC

Connector: 10-pin removable terminal block

Power Consumption: 18 W Reverse Polarity Protection: Present **Standards and Certifications**

Safety: UL 60950-1, EN 60950-1

EMC: EN 55032/24

EMI: CISPR 32, FCC Part 15B Class B

IEC 61000-4-2 ESD: Contact: 8 kV; Air: 15 kV IEC 61000-4-3 RS: 80 MHz to 1 GHz: 3 V/m IEC 61000-4-4 EFT: Power: 2 kV; Signal: 2 kV IEC 61000-4-5 Surge: Power: 2 kV; Signal: 1 kV

IEC 61000-4-6 CS: 3 V

IEC 61000-4-8

Radio: EN 301 489-1/17, EN 300 328, EN 301 893, TELEC, FCC ID

SLE-WAPN001

Note: Please check Moxa's website for the most up-to-date certification status.

MTBF (mean time between failures)

Time: 290,422 hrs

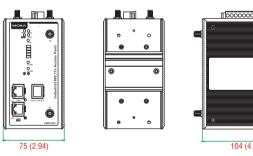
Standard: Telcordia SR332

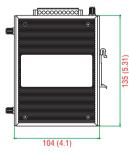
Warranty


Warranty Period: 5 years

Details: See www.moxa.com/warranty

Dimensions







Unit: mm (inch)

Front View Side View Rear View Top & Bottom Views

Ordering Information

Available Models

AWK-5232-US: IEEE 802.11a/b/g/n dual-radio wireless AP/bridge/client, US band, -25 to 60°C operating temperature

AWK-5232-US-T: IEEE 802.11a/b/g/n dual-radio wireless AP/bridge/client, US band, -40 to 75°C operating temperature

AWK-5232- EU: IEEE 802.11a/b/g/n dual-radio wireless AP/bridge/client, EU band, -25 to 60°C operating temperature

AWK-5232- EU -T: IEEE 802.11a/b/g/n dual-radio wireless AP/bridge/client, EU band, -40 to 75°C operating temperature

AWK-5232-JP: IEEE 802.11a/b/g/n dual-radio wireless AP/bridge/client, JP band, -25 to 60°C operating AWK-5232-JP-T: IEEE 802.11a/b/g/n dual-radio wireless AP/bridge/client. JP band. -40 to 75°C

operating temperature Note: Please visit Moxa's website for a complete list of optional wireless accessories and antennas available for Moxa's wireless products.

Package Checklist

- AWK-5232 wireless AP/bridge/client
- 4 2.4/5 GHz antennas: ANT-WDB-ARM-02
- DIN-rail kit
- 2 plastic RJ protective caps for LAN and Console ports
- Cable holder with 1 screw
- Documentation and software CD
- Quick installation guide (printed)
- Warranty card